

shown with available accessories from Home Depot

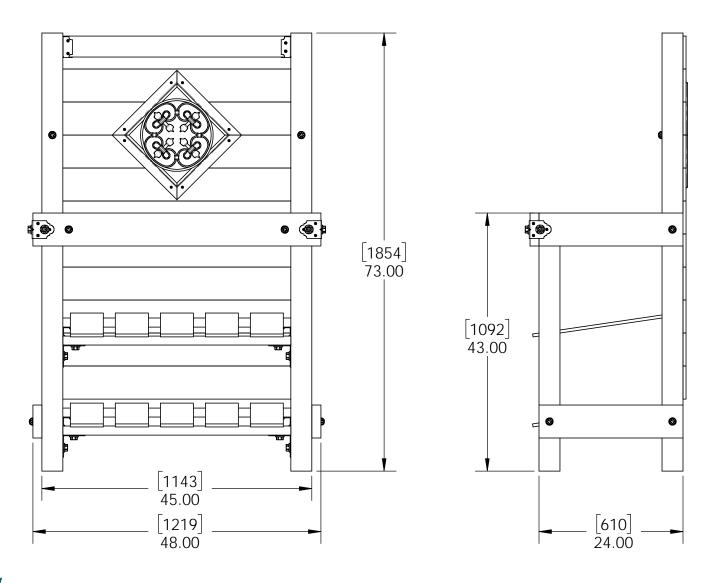


O7CO BUILDING PRODUCTS

V2.00 - Installation Instructions, Specifications and Project Plans are effective May 1, 2015 and reflects information that available as of April 10, 2014. This information is updated periodically and should not be relied upon after October 15, 2016. Please visit





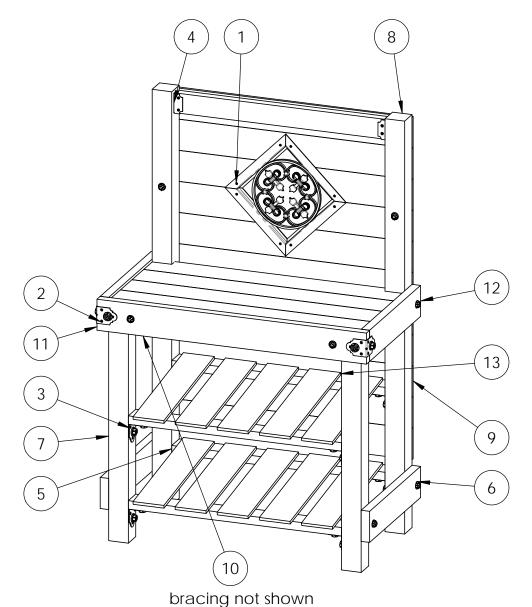


Overview

OZCO Project #520 - Garden Bench-Buffet







ITEM NO.	QTY.	PART NUMBER	DESCRIPTION
1	1	56658	Assembly, 15-1/4" x 15- 1/4" Scroll Accent
2	0.2	56618	4" Standard Rafter Clip (RC-LS-4)
3	0.8	56618	4" Standard Rafter Clip (RC-LS-4)
4	1	56641	2x4 Top Rail Saddle (2x4-TR)
5	5	2x4 Board	2x4x48.00
6	1	56622	1-1/4" Hammered Dome Cap Nut
	0.04	56627	OWT Timber Screw 3- 3/4"
7 8	2	4x4 Post	4x4x42.00 4x4x73.00
9	15	4x4 Post 1x6 Board	1x6x48.00
10	2	2x2	2x2x17.00
11	1	Board 2x6 Board	2x6x48.00
12	4	2x6 Board 1x6	2x4x24.00
13	10	1x6 Board	1x6x24.00

Bill of Material


OZCO Project #520 - Garden Bench-Buffet









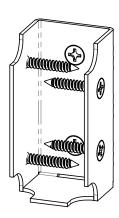




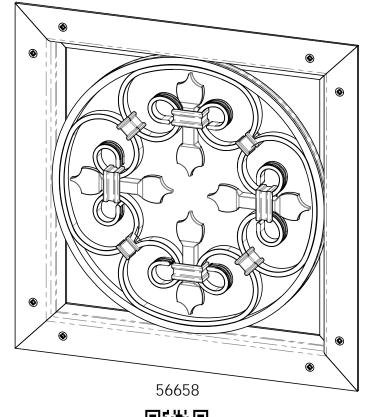










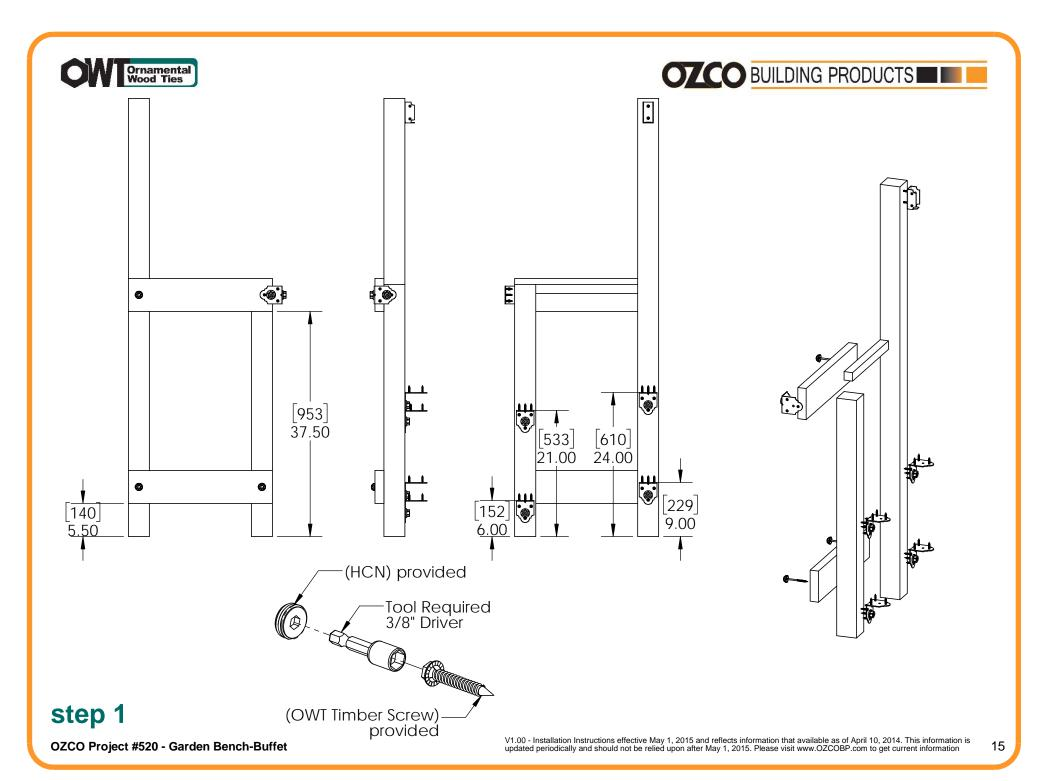






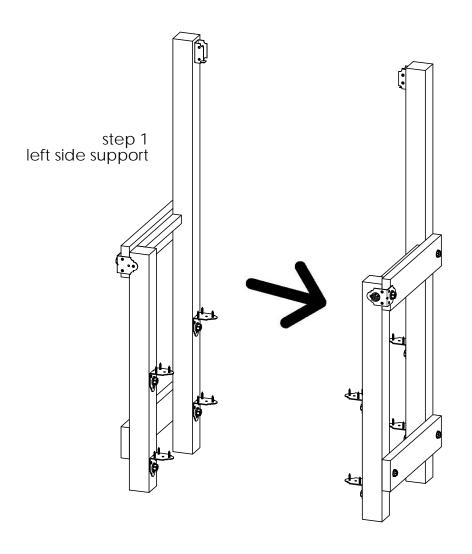








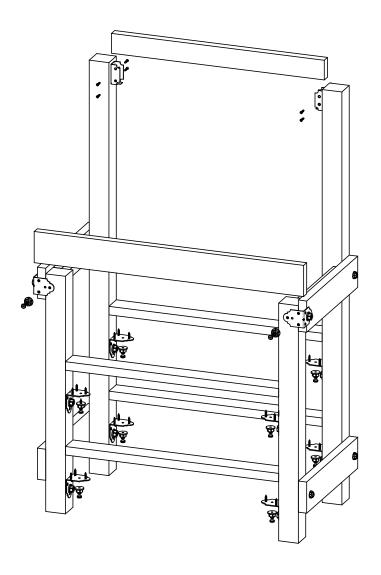


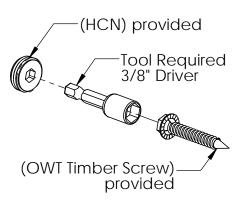


step 2-repeat step 1 for opposite side



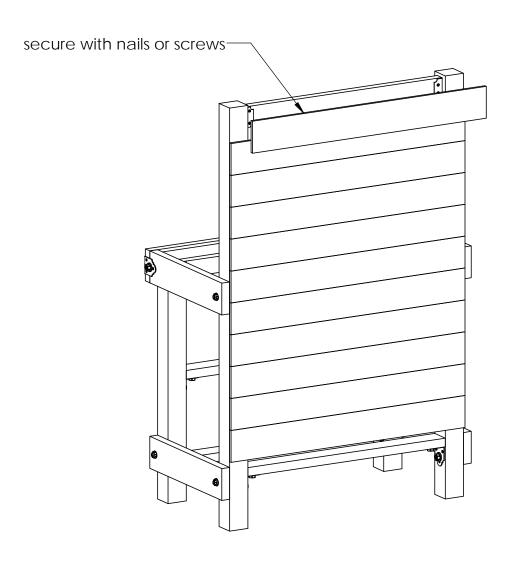






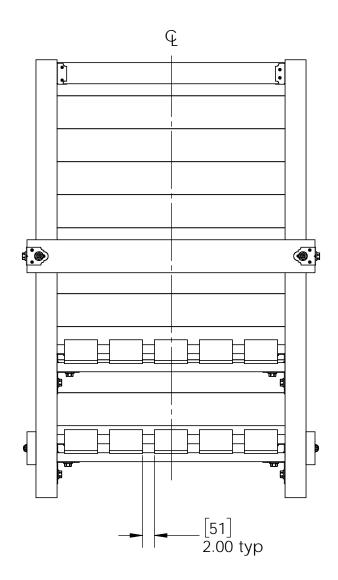


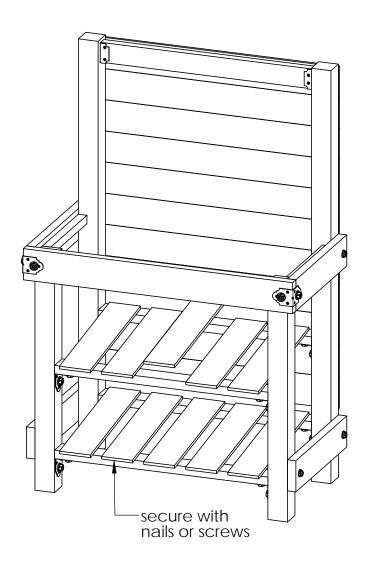












OZCO Project #520 - Garden Bench-Buffet



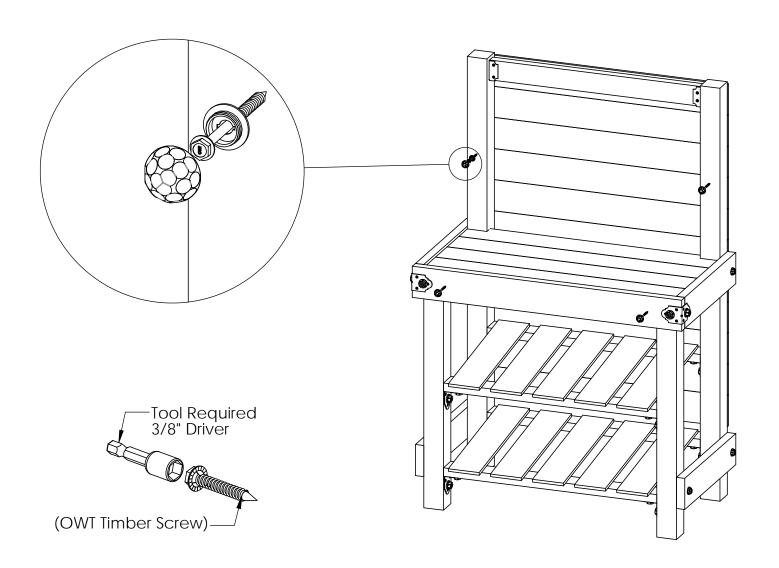




OZCO Project #520 - Garden Bench-Buffet







OZCO Project #520 - Garden Bench-Buffet





